

BERGSTAK® 0.8MM MEZZANINE CONNECTORS

Extra-ordinary Product Range; Benchmark Performance; Dual-source Champion

DESCRIPTION

Versatile, high density parallel-board-to-board connector system offers twelve PCB stack heights in nine sizes up to two hundred positions.

Stack height flexibility supports evolving designs and emerging mechanical requirements with a common mating interface.

Special housing and blade-on-beam terminal features provide easy PCB assembly, worry-free mating and long-term reliability.



FEATURES & BENEFITS

- 0.8mm double-row contact pitch conserves printed circuit board space
- Vast range of sizes and stack heights support diverse electronic packaging schemes
 - 40 to 200 position sizes in 20 position increments
 - 5mm to 16mm stack heights in 1mm increments
- Choice of gold-based and palladium-based platings provide protection in different environments and applications
- Tapered PCB locator pegs increase the ease and accuracy of hand assembly
- Blade-on-beam contacts allow peeling for safer, easier un-mating
- Tape and Reel packaging supports high speed automated assembly
- Optimize from Gen.2 to Gen.3 high speed performance on some stack heights
- Fully inter-matable with similar competitive connectors

PLUS

- Optimized "blade-on-beam" contact mating maximizes connection integrity
 - Early receptacle contact point increases mating wipe and allows early engagement/late disengagement
 - Precision-tapered contacts control mating stress while providing reliable, high normal force
 - Coined contact tips assure smooth, safe wiping action during connector mating
 - Connector polarization, generous lead-in angles and precise contact positioning ensure precise mating alignment and reliability

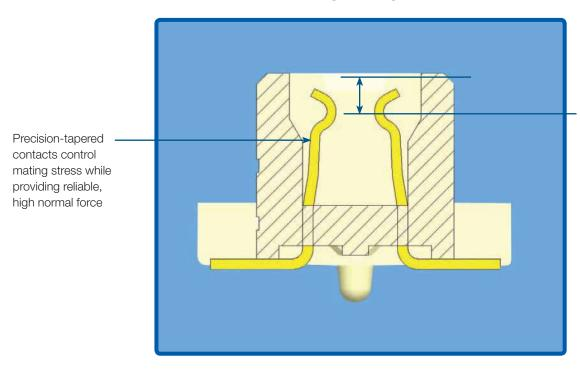
TARGET MARKETS / APPLICATIONS

- Routers
- Servers
- Telecom/Datacom equipment
- Office equipment
- IP phones
- Test and Measurement
- ► Point-of-Sale terminals
- Portable industrial terminals



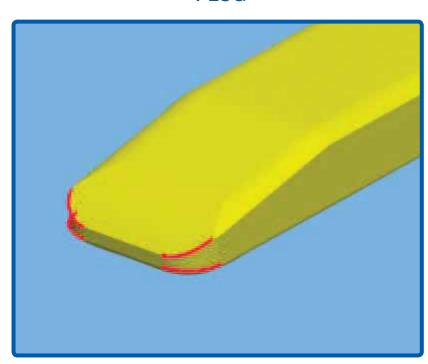


RECEPTACLE



Early-contact point allows early engagement / late disengagement and increases mating wipe

PLUG

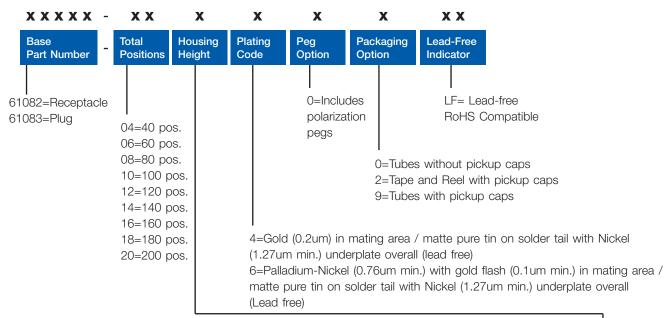


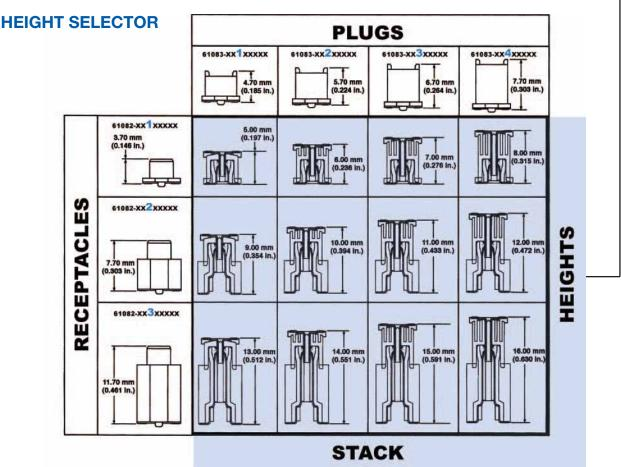
Coined contact tips assure smooth, safe wiping action during connector mating

www.fci.com www.fciconnect.com



PART NUMBER SELECTOR





For special additional options and updates, consult drawings at www.fci.com/bergstak



TECHNICAL INFORMATION

MATERIALS

- Housing
 - Glass filled LCP (UL94 V-0)
- Contact base metal
 - Receptacles: Copper Alloy, High Spring
 - Plugs: Brass
- Contact area finish
 - Gold or Gold flash over palladium-nickel (GXT) over nickel
- Solder area finish
 - Matte pure tin over nickel

MECHANICAL PERFORMANCE

- Durability: 100 cycles
- Mating force: 0.9N (90 gramf) maximum/contact
- Un-mating force: 0.1N (10 gramf) minimum/contact

ENVIRONMENTAL

- Temperature range: -40°C to +85°C
- ► High temperature life: 105°C +/- 5°C for 1000 hours
 ► Humidity: 90-95% relative humidity for 96 hours
- Mixed Flowing Gas Class 2a (30 GXT)

SPECIFICATION

- GS-12-547 BergStak 0.8mm Product Specification
- GS-29-010 Test report, Competitive inter-mating

ELECTRICAL PERFORMANCES

- Insulation resistance:
 - Initial: 1000 MΩ minimum
 - After test: 100 MΩ minimum
- Current rating:
 - 0.8 amp/contact
- Contact resistance:
 - Initial: 30 mΩ maximum
 - After test: 50 mΩ maximum
- Voltage rating:
 - 100 V AC
- Signal Integrity

(Differential pairs, connector and SMT pads only)

- Impedance Range: 81 to 108 ohms @ 50 ps edge (10-90%)
- Return Loss: < 10 dB up to 5 GHz
- Insertion Loss: < 1.5 dB up to 5 GHz
- NEXT: ≤ 4.0% for a 50 ps edge (10-90%)
- FEXT: ≤ 2.4% for a 50 ps edge (10-90%)
- S Parameter models available at www.fci.com/bergstak

APPROVALS AND CERTIFICATIONS

- UL certificate, file no. E66906
- CSA, file no. LR46923

PACKAGING

- Tape and reel
- Tubes

The PCIe® mark is a registered trademark of the PCI-SIG Corp



Choose precisely what you need from FCI's MezzSelect™ product portfolio.

In-line and array-configured connectors satisfy a wide range of low-to-high pin count and low-to-high speed applications in many electronics segments.

The MezzSelect™ Connector Family is supported by simple, powerful web-based design tools and other resources to help customers expedite connector design work and improve time-to-market.

www.mezzselect.com

Please note that the information in this datasheet is subject to change without notice. Visit www.fciconnect.com/bergstak for additional technical information.