Signal Relays OEG

Signal PCB Relay OUAZ

- 1pole, 1A, 1form A (NO), 1 form C (CO)
- 2.54mm terminal pitch same as I.C. socket terminal pitch
- Gold overlay AgPd alloy contact suitable for low loads

Typical applications
Telecommunications, office machine





Approvals

UL E82292, CSA LR48471, TuV R50138762 (Z)

Technical data of approved types on request

Contact Data				
Contact arrangement	1 form A (NO), 1 form C (CO)			
Rated voltage	24VDC, 120VAC			
Max. switching voltage	24VDC, 120VAC			
Rated current	1A			
Switching power	120VA, 30W			
Contact material	AgPd Alloy			
Min. recommended contact load	1mA at 1VDC			
Initial contact resistance	50mΩ at 100mA, 6VDC			
Frequency of operation	72000h ⁻¹			
Operate/release time max.				
standard coil	5/7ms			
sensitive coil	10/7ms			
Electrical endurance				
1A, 120VAC, resistive,	$100x10^3$ ops.			
1A, 24VDC, resistive,	$100x10^3$ ops.			
Contact ratings	1A, 120VAC/24VDC			
Mechanical endurance	10x10 ⁶ operations			

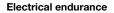
Coil Data	
Magnetic system	
Coil voltage range	5 to 24VDC

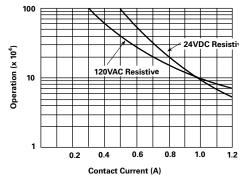
Coil Data (continued)

Coil versions, DC coil							
Coil	Rated	Operate	Release	Coil	Rated coil		
code	voltage	voltage	voltage	resistance	power		
	VDC	VDC	VDC	Ω±10%	mW		
Standard coil, 450mW							
05	5	3.5	0.25	55	450		
06	6	4.2	0.3	80	450		
09	9	6.3	0.45	180	450		
12	12	8.4	0.6	320	450		
24	24	16.8	1.2	1.280	450		
Sensitive coil, 200mW							
05	5	3.75	0.5	125	200		
06	6	4.5	0.6	180	200		
09	9	6.75	0.9	400	200		
12	12	9.0	1.2	700	200		
24	24	18.0	2.4	2800	200		

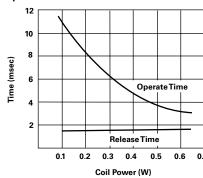
All figures are given for coil without pre-energization, at ambient temperature +23°C.

Insulation Data		
Initial dielectric strength		
between open contacts	500V _{rms}	
between contact and coil	1000V _{rms}	
high insulation version (Z)	1500V _{rms}	
Initial surge withstand voltage		
between contact and coil	1500V (10/160µs)	
Clearance/creepage		
between contact and coil	1.5/1.76mm	

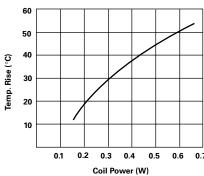




Operate time



Coil temperature rise



Electronics Signal Relays **OEG**

Signal PCB Relay OUAZ (Continued)

Other Data

Material compliance: EU RoHS/ELV, China RoHS, REACH, Halogen content refer to the Product Compliance Support Center at www.tycoelectronics.com/customersupport/rohssupportcenter

Ambient temperature

-30 to 60°C standard coil -30 to 70°C sensitive coil

Category of environmental protection

IEC 61810 RTII - flux proof, RTIII - wash tight

10-50Hz, 1.5mm double amplitude Vibration resistance (functional)

Shock resistance (functional)

IEC 60068-2-27 (half sine) 98m/s², 11ms Terminal type PCB-THT Weight 3.5g Resistance to soldering heat THT 260°C/5s

IEC 60068-2-20

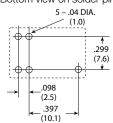
tube/25 pcs., box/2000 pcs. Packaging/unit

Terminal assignment

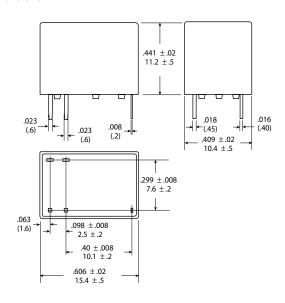
Bottom view on solder pins

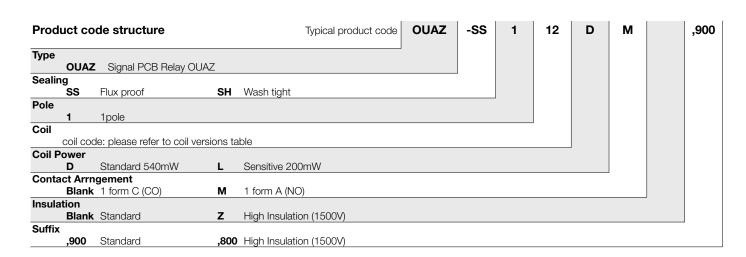
PCB layout

Bottom view on solder pins



Dimensions





Product code	Version	Contact	Cont.material	Coil power	Coil voltage	Sealing	Part number
OUAZ-SS-105D,900	1A	1 form C (CO)	AgPd Alloy	450mW	5VDC	Flux proof	8-1419130-3
OUAZ-SS-112D,900				450mW	12VDC		5-1419145-7
OUAZ-SS-124D,900				450mW	24VDC		1461015-1
OUAZ-SS-105L,900				200mW	5VDC		8-1419130-6
OUAZ-SS-112L,900				200mW	12VDC		1419131-5
OUAZ-SS-124L,900				200mW	24VDC		1-1419131-1
OUAZ-SH-105D,900				450mW	5VDC	Wash tight	3-1419145-9
OUAZ-SH-112D,900				450mW	12VDC		5-1419130-6
OUAZ-SH-124D,900				450mW	24VDC		1461015-4
OUAZ-SH-105L,900				200mW	5VDC		4-1419145-0
OUAZ-SH-112L,900				200mW	12VDC		6-1419130-5
OUAZ-SH-124L 900				200mW	24VDC		4-1419145-8