
Chip Resistor Networks

MNR Series Datasheet

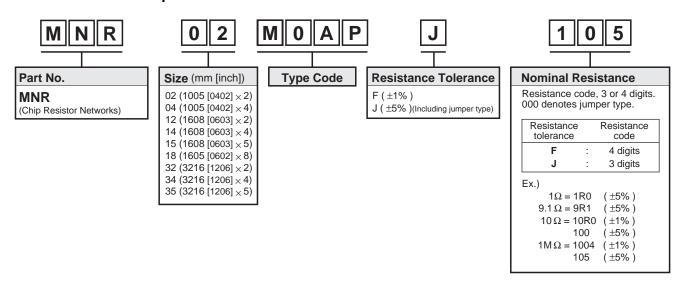
Features

- 1) Can be mounted even more densely than chip resistors.
- 2) Mounting cost can be reduced by less frequency of mounting times.
- 3) Convex electrodes secures visual inspection of fillets after soldering.
- 4) ROHM resistors have obtained ISO9001 / ISO / TS16949 certification.



	Si	ze	N. C	NI 6		Dooking		Automotive
Part No.	(mm)	(inch)	No. of terminals	No. of elements	Type Code	Packing Specification	Quantity / Reel	Grade Available (AEC-Q200)
MNR02	1005 × 2	0402 × 2	4	2	M0AP	Paper tape	10,000	
MNR04	1005 × 4	0402 × 4	8	4	M0AP	(2mm Pitch)	10,000	Yes
MNR12	1608 × 2	0603 × 2	4	2	E0AP			
MNR14	1608 × 4	0603 × 4	8	4	E0AP	Paper tape	5,000	
MNR15	1608 × 5	0603 × 5	10	8	E0RP	(4mm Pitch)		
MNR18	1605 × 8	0602 × 8	16	8	E0AP			
MNR32	3216 × 2	1206 × 2	4	2	J0AB			
MNR34	3216 × 4	1206 × 4	8	4	J5AB	Embossed tape (4mm Pitch)	4,000	
MNR35	3216 × 5	1206 × 5	10	8	J5R			

Part Number Description



●Products List

Part No.	Type Code	Rated Power (70°C)	Limiting Element Voltage	Temperature Coefficient	Resistance Tolerance	Resistance Range	Series	Operating Temperature Range
		(W)	(V)	(ppm / °C)	(%)			(°C)
MNR02	MOAP	0.063 / Element	25	±200	J(±5%)	10Ω to 1MΩ	E24	
		Jumper type : Rmax = $50m \Omega / Imax$. = 1A (Element)						
		0.063 / Element	25	+500/-250	J(±5%)	1Ω to 9.1Ω	E24	
MNR04	M0AP			±200		10 Ω to 1M Ω		
			Jumper type : Rm	$ax = 50m \Omega /$	Imax. = 1A (Element)		
		0.000 / 51	50	±200	J(±5%)	10Ω to 1MΩ	E24	-55 to +155
MNR12	E0AP	0.063 / Element	50	±100	F(±1%)	10Ω to 1MΩ	- E24	
			Jumper type : Rm	$ax = 50m \Omega /$	Imax. = 1A (Element)		
				±500	J(±5%)	2.2Ω to 6.8Ω	E6	
MNR14	E0AP	0.063 / Element	50	±200	5(2575)	10Ω to 1MΩ	E24	
				±100	F(±1%)	10Ω to 1MΩ		
			Jumper type : Rm	$ax = 50m \Omega /$	Imax. = 1A (Element)		
MNR15	E0RP	0.031 / Element	12.5	±200	J(±5%)	56Ω to 100 k Ω	E24	
MNR18	E0AP	0.063 / Element	25	±200	J(±5%)	10Ω to 1MΩ	E24	
			Jumper type : Rm	$ax = 50m \Omega /$	Imax. = 1A (Element)		
MNR32	J0AB	0.125 / Element	200	±200	J(±5%)	10Ω to 1MΩ	E24	-55 to +125
			Jumper type : Rm	$ax = 50m \Omega x$	/ Imax. = 2A ((Element)		
MNR34	J5AB	0.125 / Element	200	±200	J(±5%)	10Ω to 1MΩ	E24	
			Jumper type : Rm	ax = 50m Ω /	Imax. = 2A (Element)		1
MNR35	J5R	0.063 / Element	50	±200	J(±5%)	56Ω to 100kΩ	E12	

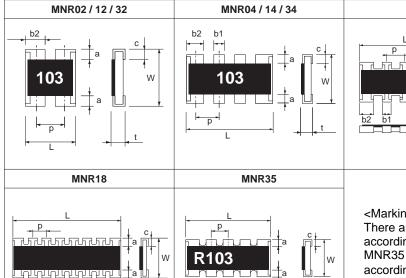
^{*}Design and specifications are subject to change without notice. Carefully check the specification sheet supplied with the product before using or ordering it.

Circuit Construction

MNR02 / 12 / 32	MNR04 / 14 / 34	MNR15 / 35	MNR18
WR1 R2	\(\)\\\\\\\\\\\\\\\\\\\\\\\\\\\\\\\\\\	R1 R2 R3 R4	R1 R2 R3 R4 R5 R6 R7 R8
R1=R2	R1=R2=R3=R4	R1=R2=R3=R4=R5=R6=R7=R8	R1=R2=R3=R4=R5=R6=R7=R8



Chip Resistor Dimensions and Markings



<Marking method>

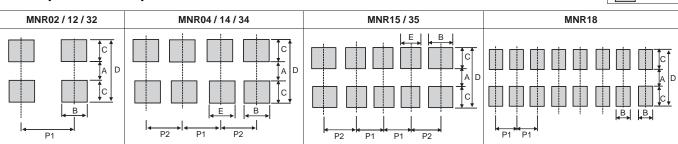
MNR15

There are three digits used for the calculation number according to IEC code and "R"is used for the decimal point. MNR35 is $\lceil R \rfloor$ + three digits used for the calculation number according to IEC code.

(Unit:mm)

											,	
Part No.	Type Code	(mm)	(inch)	L	W	t	а	b1	b2	С	р	Marking existence *Including jumper type
MNR02	M0AP	1005 × 2	0402×2	1.0±0.1	1.0±0.1	0.35±0.1	0.2±0.1	_	0.33 +0.1	0.25±0.1	0.68	No
MNR04	M0AP	1005 × 4	0402 × 4	2.0±0.1	1.0±0.1	0.35±0.1	0.2±0.1	0.3±0.1	0.4±0.1	0.25±0.1	0.5	No
MNR12	E0AP	1608 × 2	0603×2	1.6±0.1	1.6±0.1	0.5±0.1	0.3±0.2	-	0.6±0.15	0.25±0.15	0.8	Yes
MNR14	E0AP	1608 × 4	0603×4	3.2±0.1	1.6±0.1	0.5±0.1	0.3±0.2	0.4±0.15	0.6±0.15	0.25±0.15	0.8	Yes
MNR15	E0RP	1608 × 5	0603×5	3.2±0.1	1.6±0.1	0.5±0.1	0.3±0.1	0.32±0.15	0.48±0.15	0.3±0.1	0.64	No
MNR18	E0AP	1605 × 8	0602×8	3.8±0.1	1.6±0.1	0.45±0.1	0.3±0.2	0.3±0.1	0.3±0.1	0.3±0.2	0.5	No
MNR32	J0AB	3216×2	1206 × 2	2.6±0.2	3.1±0.2	0.55±0.1	0.5±0.3	_	1.0±0.2	0.5Max	1.27	Yes
MNR34	J5AB	3216 × 4	1206 × 4	5.2±0.4	3.1±0.2	0.55±0.1	0.5±0.3	0.8±0.2	1.0±0.2	0.5Max	1.27	Yes
MNR35	J5R	3216×5	1206 × 5	6.4±0.4	3.1±0.2	0.55±0.1	0.5±0.3	0.8±0.2	1.0±0.2	0.5Max	1.27	Yes

•Land pattern Example



(Unit: mm)

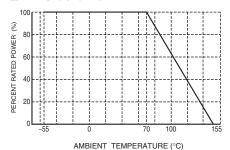
··· Land

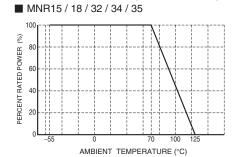
								(Onit : min)
Part No.	Type Code	А	В	С	D	Е	P1	P2
MNR02	M0AP	0.5	0.35 to 0.4	0.5	1.5	-	0.65 to 0.7	-
MNR04	M0AP	0.5	0.4	0.5	1.5	0.3	0.5	0.5 to 0.55
MNR12	E0AP	1.0	0.4 to 0.6	0.7 to 0.8	2.4 to 2.6	_	0.8 to 1.0	-
MNR14	E0AP	1.0	0.4 to 0.6	0.7 to 0.8	2.4 to 2.6	0.4	0.8	0.8 to 0.9
MNR15	E0RP	1.0	0.48	0.7 to 0.8	2.4 to 2.6	0.32	0.64	0.72
MNR18	E0AP	1.0	0.3	0.7 to 0.8	2.4 to 2.6	_	0.5	-
MNR32	J0AB	2.1	0.8 to 1.0	0.8 to 1.0	3.7 to 4.1	-	1.27 to 1.6	-
MNR34	J5AB	2.1	0.8 to 1.0	0.8 to 1.0	3.7 to 4.1	0.7 to 0.8	1.27 to 1.35	1.27 to 1.45
MNR35	J5R	2.1	0.8 to 1.0	0.8 to 1.0	3.7 to 4.1	0.7 to 0.8	1.27 to 1.3	1.27 to 1.4

Derating Curve

When the ambient temperature exceeds 70°C, power dissipation must be adjusted according to the derating curves below.

■ MNR02 / 04 / 12 / 14





Characteristics

Test Items	Guaranteed \	Value	Test Conditions
restitents	Resistor Type	Jumper Type	Test conditions
Resistance	See "Product:	s List"	20°C
Variation of resistance with temperature	See "Product:	s List"	Measurement : +20 / -55 / +20 / +125°C
Overload	± (2.0%+0.1Ω)	Max. 50mΩ	Test voltage is the smaller one of ① or ② ① Rated voltage (current) ×2.5, 2s. ② Maximum overload voltage ※
Solderability	A new uniform coatin 95% of the surface b and no soldering dan	eing immersed	Rosin·Ethanol : 25% (weight) Soldering condition : 235±5°C Duration of immersion : 2.0±0.5s
Resistance to soldering heat	± (1.0%+0.05Ω) ± (1.0%+0.1Ω) % MNR35 No remarkable abnormality	Max. $50m\Omega$ on the appearance.	Soldering condition : 260±5°C Duration of immersion : 10±1s
Rapid change of temperature	± (1.0%+0.05Ω) ± (1.0%+0.1Ω)% MNR35	Max. 50mΩ	Test temp.: -55°C to +125°C 5cycle
Damp heat, steady state	± (3.0%+0.1Ω)	Max. 100mΩ	40°C, 93%RH (Relative Humidity) Test time: 1,000h to 1,048h
Endurance at 70°C	± (3.0%+0.1Ω)	Max. 100mΩ	70°C Rated voltage (current) 1.5h: ON – 0.5h: OFF Test time: 1,000h to 1,048h
Endurance	± (3.0%+0.1Ω)	Max. 100mΩ	155°C (MNR02 / 04 / 12 / 14) 125°C (MNR15 / 18 / 32 / 34 / 35) Test time : 1,000h to 1,048h
Resistance to solvent	± (1.0%+0.05Ω) ± (1.0%+0.1Ω) % MNR35	Max. 50mΩ	23±5°C, Immersion cleaning, 5±0.5min Solvent : 2–propanol
Bend strength of	± (1.0%+0.05Ω)	Max. 50mΩ	
the end face plating	Without mechanical damage	ge such as breaks.	_

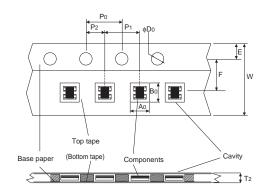
Maximum overload voltage (Test voltage)

			-					
MNR02	MNR04	MNR12	MNR14	MNR15	MNR18	MNR32	MNR34	MNR35
50V	50V	100V	100V	25V	50V	400V	400V	100V

Compliance Standard(s): IEC60115-8 JISC 5201-8

●Tape Dimensions

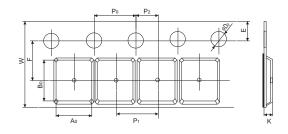
■ Paper Tape



						(Unit : mm)
Part No.	Type Code	W	F	E	Ao	B0
MNR02	M0AP	8.0±0.3	3.5±0.05	1.75±0.1	1.17±0.1	1.17±0.1
MNR04	M0AP	8.0±0.3	3.5±0.05	1.75±0.1	1.2±0.1	2.2±0.1
MNR12	E0AP	8.0±0.3	3.5±0.05	1.75±0.1	1.8±0.1	1.8±0.1
MNR14	E0AP	8.0±0.3	3.5±0.05	1.75±0.1	1.8±0.1	3.4±0.1
MNR15	E0RP	8.0±0.3	3.5±0.05	1.75±0.1	1.8±0.1	3.4±0.1
MNR18	E0AP	8.0±0.3	3.5±0.05	1.75±0.1	1.95±0.15	4.1±0.15

Part No.	Type Code	D0	Po	P1	P2	T2
MNR02	M0AP	φ1.5 ^{+0.1} ₀	4.0±0.1	2.0±0.1	2.0±0.05	Max 0.5
MNR04	M0AP	φ1.5 ^{+0.1} ₀	4.0±0.1	2.0±0.1	2.0±0.05	Max 1.1
MNR12	E0AP	φ1.5 ^{+0.1} 0	4.0±0.1	4.0±0.1	2.0±0.05	Max 1.1
MNR14	E0AP	φ1.5 ^{+0.1} 0	4.0±0.1	4.0±0.1	2.0±0.05	Max 1.1
MNR15	E0RP	φ1.5 ^{+0.1} 0	4.0±0.1	4.0±0.1	2.0±0.05	Max 1.1
MNR18	E0AP	φ1.5 ^{+0.1} ₀	4.0±0.1	4.0±0.1	2.0±0.05	Max 1.1

■ Embossed Tape



						(Unit : mm)
Part No.	Type Code	W	F	Е	Ao	B0
MNR32	J0AB	8.0±0.3	3.5±0.05	1.75±0.1	3.0±0.1	3.5±0.1
MNR34	J5AB	12.0±0.3	5.5±0.05	1.75±0.1	3.4±0.1	5.6±0.1
MNR35	J5R	12.0±0.3	5.5±0.05	1.75±0.1	3.4±0.1	6.6±0.1

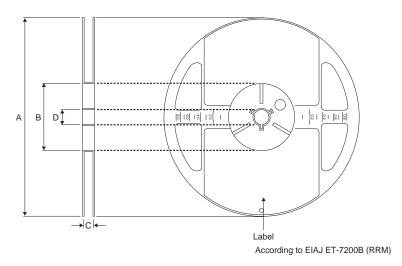
Part No.	Type Code	D0	Po	P1	P2	K
MNR32	J0AB	φ1.5 ^{+0.1} ₀	4.0±0.1	4.0±0.1	2.0±0.05	0.9±0.1
MNR34	J5AB	φ1.5 ^{+0.1} 0	4.0±0.1	4.0±0.1	2.0±0.05	1.0±0.15
MNR35	J5R	φ1.5 ^{+0.1} 0	4.0±0.1	4.0±0.1	2.0±0.05	1.0±0.15

MNR series Datasheet

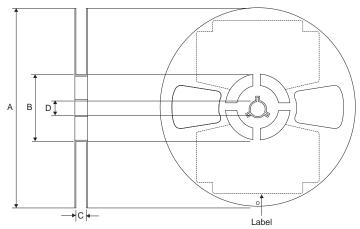
•Reel Dimensions

Using two kinds of reels for taping.

① MNR02 / 04 / 12 / 14 / 15 / 18 / 32 / 34 / 35



② MNR02 / 04 / 12 / 14 / 15 / 18 / 32



(Unit: mm)

According to EIAJ ET-7200B (RRV)

Part No.	Type Code	А	В	С	D
MNR02	M0AP				
MNR04	M0AP				
MNR12	E0AP				
MNR14	E0AP			9 +1.0	
MNR15	E0RP	φ180 0 -1.5 φ60 ^{+1.0}	-	φ13±0.2	
MNR18	E0AP				
MNR32	J0AB				
MNR34	J5AB			13 +1.0	
MNR35	J5R			13 0	

Notice

Precaution on using ROHM Products

1. If you intend to use our Products in devices requiring extremely high reliability (such as medical equipment (Note 1), aircraft/spacecraft, nuclear power controllers, etc.) and whose malfunction or failure may cause loss of human life, bodily injury or serious damage to property ("Specific Applications"), please consult with the ROHM sales representative in advance. Unless otherwise agreed in writing by ROHM in advance, ROHM shall not be in any way responsible or liable for any damages, expenses or losses incurred by you or third parties arising from the use of any ROHM's Products for Specific Applications.

(Note1) Medical Equipment Classification of the Specific Applications

Ì	JÁPAN	USA	EU	CHINA
Γ	CLASSⅢ	CLASSII	CLASS II b	CLASSIII
Γ	CLASSIV		CLASSⅢ	

- 2. ROHM designs and manufactures its Products subject to strict quality control system. However, semiconductor products can fail or malfunction at a certain rate. Please be sure to implement, at your own responsibilities, adequate safety measures including but not limited to fail-safe design against the physical injury, damage to any property, which a failure or malfunction of our Products may cause. The following are examples of safety measures:
 - [a] Installation of protection circuits or other protective devices to improve system safety
 - [b] Installation of redundant circuits to reduce the impact of single or multiple circuit failure
- 3. Our Products are not designed under any special or extraordinary environments or conditions, as exemplified below. Accordingly, ROHM shall not be in any way responsible or liable for any damages, expenses or losses arising from the use of any ROHM's Products under any special or extraordinary environments or conditions. If you intend to use our Products under any special or extraordinary environments or conditions (as exemplified below), your independent verification and confirmation of product performance, reliability, etc, prior to use, must be necessary:
 - [a] Use of our Products in any types of liquid, including water, oils, chemicals, and organic solvents
 - [b] Use of our Products outdoors or in places where the Products are exposed to direct sunlight or dust
 - [c] Use of our Products in places where the Products are exposed to sea wind or corrosive gases, including Cl₂, H₂S, NH₃, SO₂, and NO₂
 - [d] Use of our Products in places where the Products are exposed to static electricity or electromagnetic waves
 - [e] Use of our Products in proximity to heat-producing components, plastic cords, or other flammable items
 - [f] Sealing or coating our Products with resin or other coating materials
 - [g] Use of our Products without cleaning residue of flux (even if you use no-clean type fluxes, cleaning residue of flux is recommended); or Washing our Products by using water or water-soluble cleaning agents for cleaning residue after soldering
 - [h] Use of the Products in places subject to dew condensation
- 4. The Products are not subject to radiation-proof design.
- 5. Please verify and confirm characteristics of the final or mounted products in using the Products.
- 6. In particular, if a transient load (a large amount of load applied in a short period of time, such as pulse. is applied, confirmation of performance characteristics after on-board mounting is strongly recommended. Avoid applying power exceeding normal rated power; exceeding the power rating under steady-state loading condition may negatively affect product performance and reliability.
- 7. De-rate Power Dissipation (Pd) depending on Ambient temperature (Ta). When used in sealed area, confirm the actual ambient temperature.
- 8. Confirm that operation temperature is within the specified range described in the product specification.
- 9. ROHM shall not be in any way responsible or liable for failure induced under deviant condition from what is defined in this document.

Precaution for Mounting / Circuit board design

- 1. When a highly active halogenous (chlorine, bromine, etc.) flux is used, the residue of flux may negatively affect product performance and reliability.
- 2. In principle, the reflow soldering method must be used on a surface-mount products, the flow soldering method must be used on a through hole mount products. If the flow soldering method is preferred on a surface-mount products, please consult with the ROHM representative in advance.

For details, please refer to ROHM Mounting specification

Precautions Regarding Application Examples and External Circuits

- 1. If change is made to the constant of an external circuit, please allow a sufficient margin considering variations of the characteristics of the Products and external components, including transient characteristics, as well as static characteristics.
- 2. You agree that application notes, reference designs, and associated data and information contained in this document are presented only as guidance for Products use. Therefore, in case you use such information, you are solely responsible for it and you must exercise your own independent verification and judgment in the use of such information contained in this document. ROHM shall not be in any way responsible or liable for any damages, expenses or losses incurred by you or third parties arising from the use of such information.

Precaution for Electrostatic

This Product is electrostatic sensitive product, which may be damaged due to electrostatic discharge. Please take proper caution in your manufacturing process and storage so that voltage exceeding the Products maximum rating will not be applied to Products. Please take special care under dry condition (e.g. Grounding of human body / equipment / solder iron, isolation from charged objects, setting of lonizer, friction prevention and temperature / humidity control).

Precaution for Storage / Transportation

- 1. Product performance and soldered connections may deteriorate if the Products are stored in the places where:
 - [a] the Products are exposed to sea winds or corrosive gases, including Cl2, H2S, NH3, SO2, and NO2
 - [b] the temperature or humidity exceeds those recommended by ROHM
 - [c] the Products are exposed to direct sunshine or condensation
 - [d] the Products are exposed to high Electrostatic
- 2. Even under ROHM recommended storage condition, solderability of products out of recommended storage time period may be degraded. It is strongly recommended to confirm solderability before using Products of which storage time is exceeding the recommended storage time period.
- 3. Store / transport cartons in the correct direction, which is indicated on a carton with a symbol. Otherwise bent leads may occur due to excessive stress applied when dropping of a carton.
- 4. Use Products within the specified time after opening a humidity barrier bag. Baking is required before using Products of which storage time is exceeding the recommended storage time period.

Precaution for Product Label

QR code printed on ROHM Products label is for ROHM's internal use only.

Precaution for Disposition

When disposing Products please dispose them properly using an authorized industry waste company.

Precaution for Foreign Exchange and Foreign Trade act

Since concerned goods might be fallen under listed items of export control prescribed by Foreign exchange and Foreign trade act, please consult with ROHM in case of export.

Precaution Regarding Intellectual Property Rights

- 1. All information and data including but not limited to application example contained in this document is for reference only. ROHM does not warrant that foregoing information or data will not infringe any intellectual property rights or any other rights of any third party regarding such information or data.
- 2. ROHM shall not have any obligations where the claims, actions or demands arising from the combination of the Products with other articles such as components, circuits, systems or external equipment (including software).
- 3. No license, expressly or implied, is granted hereby under any intellectual property rights or other rights of ROHM or any third parties with respect to the Products or the information contained in this document. Provided, however, that ROHM will not assert its intellectual property rights or other rights against you or your customers to the extent necessary to manufacture or sell products containing the Products, subject to the terms and conditions herein.

Other Precaution

- 1. This document may not be reprinted or reproduced, in whole or in part, without prior written consent of ROHM.
- 2. The Products may not be disassembled, converted, modified, reproduced or otherwise changed without prior written consent of ROHM.
- In no event shall you use in any way whatsoever the Products and the related technical information contained in the Products or this document for any military purposes, including but not limited to, the development of mass-destruction weapons.
- 4. The proper names of companies or products described in this document are trademarks or registered trademarks of ROHM, its affiliated companies or third parties.

Notice-PAA-E Rev.001

General Precaution

- 1. Before you use our Products, you are requested to care fully read this document and fully understand its contents. ROHM shall not be in an y way responsible or liable for failure, malfunction or accident arising from the use of a ny ROHM's Products against warning, caution or note contained in this document.
- 2. All information contained in this docume nt is current as of the issuing date and subject to change without any prior notice. Before purchasing or using ROHM's Products, please confirm the latest information with a ROHM sale s representative.
- 3. The information contained in this doc ument is provided on an "as is" basis and ROHM does not warrant that all information contained in this document is accurate an d/or error-free. ROHM shall not be in an y way responsible or liable for any damages, expenses or losses incurred by you or third parties resulting from inaccuracy or errors of or concerning such information.

Notice – WE © 2015 ROHM Co., Ltd. All rights reserved. Rev.001