
ϕ 3.1(T-1) Circular Type Standard Type
 <Viewing Angle 2 θ 1/2 : 40°>



SLR-343 Series





■ Absolute Maximum Ratings (Ta=25°C)

Part No.	Emitting color	Power dissipation Po (mW)	Forward current IF (mA)	Peak forward current *IFP (mA)	Reverse voltage VR (V)	Operating temperature Topr (°C)	Storage temperature Tstg (°C)	
SLR-343MC	Green	75	25					
SLR-343MG	(Yellowish Green)		25					
SLR-343YC	Yellow				3	-25 to +85	-30 to +100	
SLR-343YY	reliow			60				
SLR-343DC	0	60	20	60		-25 10 +65		
SLR-343DU	Orange							
SLR-343VC	Dod							
SLR-343VR	Red							

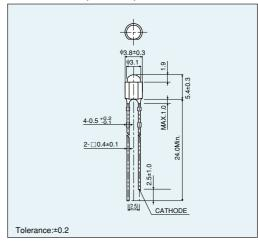
^{*}:Duty \leq 1/5, pulse width \leq 1ms.

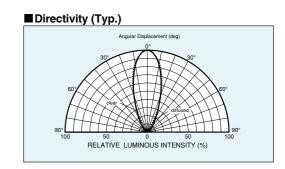
■ Electrical Optical Characteristics (Ta=25°C)

Part No.	Resin Color	Forward voltage V _F		Reverse current In		Light wavelength Peak Half-wave λρ Δλ			Brightness Iv		
		Typ. (V)	lF (mA)	Max. (μ A)	VR (V)	Typ. (nm)	Typ. (nm)	lF (mA)	Min. (mcd)	Typ. (mcd)	lF (mA)
SLR-343MC	Transparent Colored	2.1	10	10	3	563	40	10	9.0	25	
SLR-343MG	Diffused Colored								5.6	16	
SLR-343YC	Transparent Colored					585					
SLR-343YY	Diffused Colored								3.6	10	10
SLR-343DC	Transparent Colored	2.0				610			9.0	25	10
SLR-343DU	Diffused Colored								5.6	16	
SLR-343VC	Transparent Colored					CEO			9.0	25	
SLR-343VR	Diffused Colored					650			5.6	16	

Note) SLR-343(LEDs with Pressure Release Structure) series are available in the bulk and straight taping style. For forming taping style, we would recommend our SLR-342 series.

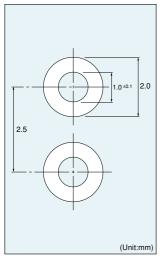
■ Dimensions (Unit:mm)

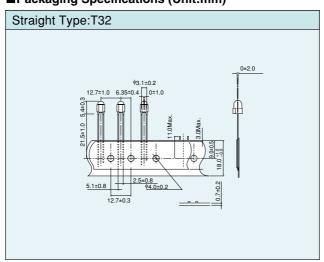




■Recommended Pad Layout

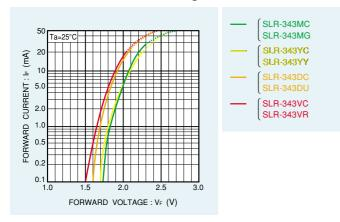
■Packaging Specifications (Unit:mm)





■Electrical Characteristic Curves

Forward Current - Forward Voltage



SLR-343MC

SLR-343MG

SLR-343YC

SLR-343YY

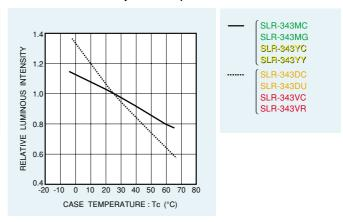
SLR-343DC

SLR-343DU

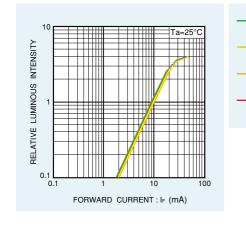
SLR-343VC

SLR-343VR

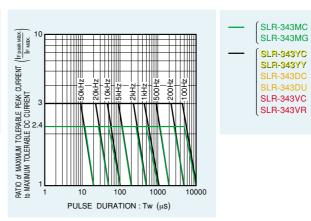
Relative Luminous Intensity - Case Temperature



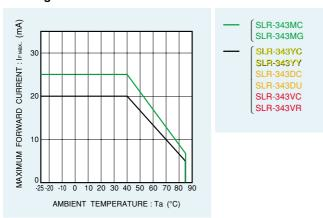
Relative Luminous Intensity - Forward Current



Ratio of Maximum Tolerable Peak Current - Pulse Duration



Derating



Notes

No copying or reproduction of this document, in part or in whole, is permitted without the consent of ROHM Co.,Ltd.

The content specified herein is subject to change for improvement without notice.

The content specified herein is for the purpose of introducing ROHM's products (hereinafter "Products"). If you wish to use any such Product, please be sure to refer to the specifications, which can be obtained from ROHM upon request.

Examples of application circuits, circuit constants and any other information contained herein illustrate the standard usage and operations of the Products. The peripheral conditions must be taken into account when designing circuits for mass production.

Great care was taken in ensuring the accuracy of the information specified in this document. However, should you incur any damage arising from any inaccuracy or misprint of such information, ROHM shall bear no responsibility for such damage.

The technical information specified herein is intended only to show the typical functions of and examples of application circuits for the Products. ROHM does not grant you, explicitly or implicitly, any license to use or exercise intellectual property or other rights held by ROHM and other parties. ROHM shall bear no responsibility whatsoever for any dispute arising from the use of such technical information.

The Products specified in this document are intended to be used with general-use electronic equipment or devices (such as audio visual equipment, office-automation equipment, communication devices, electronic appliances and amusement devices).

The Products specified in this document are not designed to be radiation tolerant.

While ROHM always makes efforts to enhance the quality and reliability of its Products, a Product may fail or malfunction for a variety of reasons.

Please be sure to implement in your equipment using the Products safety measures to guard against the possibility of physical injury, fire or any other damage caused in the event of the failure of any Product, such as derating, redundancy, fire control and fail-safe designs. ROHM shall bear no responsibility whatsoever for your use of any Product outside of the prescribed scope or not in accordance with the instruction manual.

The Products are not designed or manufactured to be used with any equipment, device or system which requires an extremely high level of reliability the failure or malfunction of which may result in a direct threat to human life or create a risk of human injury (such as a medical instrument, transportation equipment, aerospace machinery, nuclear-reactor controller, fuel-controller or other safety device). ROHM shall bear no responsibility in any way for use of any of the Products for the above special purposes. If a Product is intended to be used for any such special purpose, please contact a ROHM sales representative before purchasing.

If you intend to export or ship overseas any Product or technology specified herein that may be controlled under the Foreign Exchange and the Foreign Trade Law, you will be required to obtain a license or permit under the Law.



Thank you for your accessing to ROHM product informations.

More detail product informations and catalogs are available, please contact us.

ROHM Customer Support System

http://www.rohm.com/contact/