

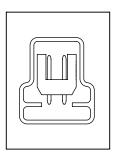
REVISION R

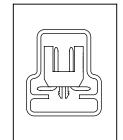
LC-09-TM

FIG 3 -LC & -A OPTIONS (-DV ONLY)

DQ .010 REF (No OF POS x .07874) →

PACKAGING VIEW





TSH-1XX-XX-XX-D-XX

TUBE: PT-1-24-04-15 PLUG: TP-09

TSH-1XX-XX-XX-DV-XX

TUBE: PT-1-24-04-15 PLUG: TP-09



Ø.042 REF

TMSH-XX-D-ES-XX-A

.075 REF

IN-PROCESS BANDOLIER REF VIEW -T PLATING ONLY

-LC OPTION

.060 🖒

.056 REF

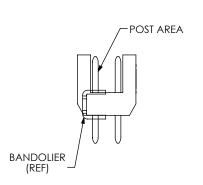
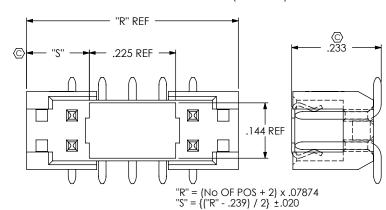
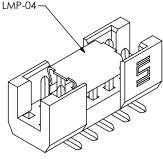


FIG 4 -M: PICK & PLACE PAD OPTION (-DV ONLY)







(SEE NOTE 13) ் (SEE TABLE 2)

TABLE 2 (-T PLATING ONLY)		
	NUMBER OF BAND MARKS	
	ALLOWED IN THE POST AREA	
LEAD STYLE	PIN A	PIN B
*-01	0	0
*-04	0	0
*-05	0	0

* PINS TO BE FLIPPED OPPOSITE OF SELECTIVE PLATING BEFORE BEING INSERTED

PROPRIETARY NOTE

THIS DOCUMENT CONTAINS INFORMATION CONFIDENTIAL AND PROPRIETARY TO SAMTEC, INC. AND SHALL NOT BE REPRODUCED OR TRANSFERRED TO OTHER DOCUMENTS OR DISCLOSED TO OTHERS OR USED FOR ANY PURPOSE OTHER THAN THAT WHICH IT WAS OBTAINED WITHOUT THE EXPRESSED WRITTEN CONSENT OF SAMTEC, INC.

DO NOT SCALE DRAWING

SHEET SCALE: 1:0.25

F:\DWG\MISC\MKTG\TSH-1XX-XX-DX-XX-MKT.SLDDRW



520 PARK EAST BLVD, NEW ALBANY, IN 47150 PHONE: 812-944-6733 FAX: 812-948-5047 e-Mail info@SAMTEC.com code 55322

DESCRIPTION:

2mm END SHROUD TERMINAL ASSEMBLY

DWG. NO. TSH-1XX-XX-XX-DX-XX

07-02-2010 | SHEET 2 OF 2 BY: DEAN P