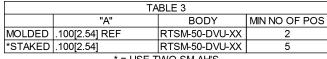
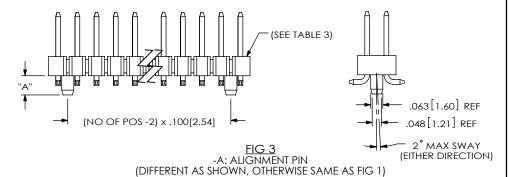
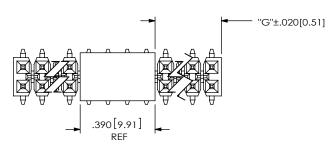


REVISION DK



\* = USE TWO SM-AH'S





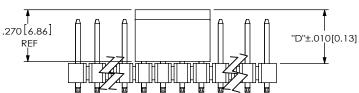
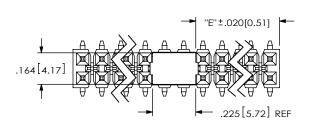


FIG 4 -P: PICK AND PLACE PAD (DIFFERENT AS SHOWN, OTHERWISE SAME AS FIG 1)

"G" =  $((NO OF POS \times .100[2.54]) - .390[9.91])/2$ 



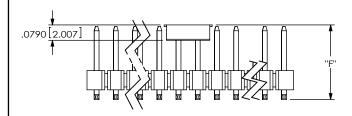


FIG 5 -M: METAL PICK AND PLACE PAD (DIFFERENT AS SHOWN, OTHERWISE SAME AS FIG 1) "E"=((NO OF POS x .100[2.54]) - .225[5.72]) / 2

NOTE: HAND FILL USE LMP-01 MACHINE FILL USE LMP-01

BLE 2
"F"
0.388[9.86]
0.278[7.06]

PROPRIETARY NOTE THIS DOCUMENT CONTAINS CONFIDENTIAL AND PROPRIETARY INFORMATION AND ALL DESIGN,
MANUFACTURING, REPRODUCTION, USE, PATENT RIGHTS AND SALES RIGHTS ARE EXPRESSLY RESERVED BY SAMTEC, INC. THIS DOCUMENT SHALL NOT BE DISCLOSED, IN WHOLE OR PART, TO ANY UNAUTHORIZED PERSON OR ENTITY NOR REPRODUCED, TRANSFERRED OR INCORPORATED IN ANY OTHER PROJECT IN ANY MANNER WITHOUT THE EXPRESS WRITTEN CONSENT OF SAMTEC, INC.

DO NOT SCALE DRAWING

SHEET SCALE: 2:1



520 PARK EAST BLVD, NEW ALBANY, IN 47150 PHONE: 812-944-6733 FAX: 812-948-5047 e-Mail info@SAMTEC.com

DESCRIPTION:

DOUBLE ROW GULLWING ASM

TSM-1XX-XX-XXX-XX-XXX-X 04/24/1991 | SHEET 2 OF 3 BY: BRYANT

F:\DWG\MISC\MKTG\TSM-1XX-XX-XXX-XX-XXX-X-MKT.SLDDRW

