

RIBBON CABLE CONNECTORS





✓ Active



TE CONNECTIVITY (TE) IDC LOW PRO HDR 10P VERT LG LAT BLUE AMP-LATCH | Low Profile Headers

2-1761606-3 TE Internal Number: 2-1761606-3

Always EU RoHS/ELV Compliant

Centerline 2.54 mm [.1 in]

PCB Mount Retention Without

PCB Mounting Orientation Vertical

Termination Method to PC Board Through Hole

Shrouded Yes

Product Drawings	HEADER ASSEMBLY, VERTICAL, LONG EJECT LATCH, LOW PROFILE, IDC PDF English	
CAD Files	3D PDF PDF 3D	
	Customer View Model	
	3D_STP.ZIP English	
	Customer View Model	
	2D_DXF.ZIP English	
	Customer View Model	
	3D_IGS.ZIP English	
Product Specifications		
Product Specification	AMP-LATCH And IDC Header Connectors, .100 X .100 Inch Grid	
Qualification Test Report	English Connector, AMP-LATCH Header, .100 X .100 Inch Grid PDF English	

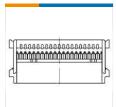
Please review product documents or **contact us** for the latest agency approval information. Please Note: Use the Product Drawing for all design activity.

Product Type Features	PCB Mounting Orientation	Vertical
	Shrouded	Yes
	Row-to-Row Spacing	2.54 mm [.1 in]
		Pl

	Connector Style	Mug
	Profile	Low
	Applies To	Printed Circuit Board
	Product Type	Connector
	Board Standoff	Without
	Connector Type	Header
	Connector System	Wire-to-Board
	Ejection Latches	With
Configuration Features	Number of Positions	10
	Number of Rows	2
Electrical Characteristics	Operating Voltage (VAC)	250
	Insulation Resistance (M Ω)	1000 – 5000
Body Features	Post Size	.64 mm [.025 in]
	Header Type	Pin Header
	Daisy Chain	With
Contact Features	Contact Mating Area Plating Material	Gold Flash over Palladium Nickel
Contact Features	Contact Mating Area Plating Material Contact Mating Area Plating Thickness	
Contact Features	Contact Mating Area Plating Thickness	.762 μm [30 μin]
Contact Features	Contact Mating Area Plating Thickness Contact Shape	.762 μm [30 μin] Square
Contact Features	Contact Mating Area Plating Thickness Contact Shape Contact Transmits (Typical)	.762 μm [30 μin]
Contact Features	Contact Mating Area Plating Thickness Contact Shape Contact Transmits (Typical) Solder Tail Contact Plating Material	.762 μm [30 μin] Square Signal (Data) Tin over Nickel
Contact Features	Contact Mating Area Plating Thickness Contact Shape Contact Transmits (Typical)	.762 μm [30 μin] Square Signal (Data) Tin over Nickel 1
Contact Features	Contact Mating Area Plating Thickness Contact Shape Contact Transmits (Typical) Solder Tail Contact Plating Material Contact Current Rating (A) Contact Base Material	.762 μm [30 μin] Square Signal (Data) Tin over Nickel
Contact Features	Contact Mating Area Plating Thickness Contact Shape Contact Transmits (Typical) Solder Tail Contact Plating Material Contact Current Rating (A) Contact Base Material Contact Type	.762 μm [30 μin] Square Signal (Data) Tin over Nickel 1 Phosphor Bronze
Contact Features	Contact Mating Area Plating Thickness Contact Shape Contact Transmits (Typical) Solder Tail Contact Plating Material Contact Current Rating (A) Contact Base Material	.762 μm [30 μin] Square Signal (Data) Tin over Nickel 1 Phosphor Bronze Pin
Contact Features	Contact Mating Area Plating Thickness Contact Shape Contact Transmits (Typical) Solder Tail Contact Plating Material Contact Current Rating (A) Contact Base Material Contact Type Contact Termination Area Plating Material	.762 μm [30 μin] Square Signal (Data) Tin over Nickel 1 Phosphor Bronze Pin Tin
Contact Features	Contact Mating Area Plating Thickness Contact Shape Contact Transmits (Typical) Solder Tail Contact Plating Material Contact Current Rating (A) Contact Base Material Contact Type Contact Termination Area Plating Material	.762 μm [30 μin] Square Signal (Data) Tin over Nickel 1 Phosphor Bronze Pin Tin
	Contact Mating Area Plating Thickness Contact Shape Contact Transmits (Typical) Solder Tail Contact Plating Material Contact Current Rating (A) Contact Base Material Contact Type Contact Termination Area Plating Material Contact Termination Area Plating Thickness	.762 μm [30 μin] Square Signal (Data) Tin over Nickel 1 Phosphor Bronze Pin Tin 2.54 μm [100 μin]
	Contact Mating Area Plating Thickness Contact Shape Contact Transmits (Typical) Solder Tail Contact Plating Material Contact Current Rating (A) Contact Base Material Contact Type Contact Termination Area Plating Material Contact Termination Area Plating Thickness	.762 μm [30 μin] Square Signal (Data) Tin over Nickel 1 Phosphor Bronze Pin Tin 2.54 μm [100 μin]
Termination Features	Contact Mating Area Plating Thickness Contact Shape Contact Transmits (Typical) Solder Tail Contact Plating Material Contact Current Rating (A) Contact Base Material Contact Type Contact Termination Area Plating Material Contact Termination Area Plating Thickness Termination Method to PC Board Termination Post Length PCB Mount Retention	.762 μm [30 μin] Square Signal (Data) Tin over Nickel 1 Phosphor Bronze Pin Tin 2.54 μm [100 μin] Through Hole 2.6 mm [.102 in]
Termination Features	Contact Mating Area Plating Thickness Contact Shape Contact Transmits (Typical) Solder Tail Contact Plating Material Contact Current Rating (A) Contact Base Material Contact Type Contact Termination Area Plating Material Contact Termination Area Plating Thickness Contact Termination Area Plating Thickness Contact Termination Area Plating Thickness PCB Mount Retention Mating Alignment Type	.762 μm [30 μin]SquareSignal (Data)Tin over Nickel1Phosphor BronzePinTin2.54 μm [100 μin]Through Hole2.6 mm [.102 in]WithoutCenter
Termination Features	Contact Mating Area Plating Thickness Contact Shape Contact Transmits (Typical) Solder Tail Contact Plating Material Contact Current Rating (A) Contact Base Material Contact Type Contact Termination Area Plating Material Contact Termination Area Plating Thickness Termination Method to PC Board Termination Post Length PCB Mount Retention	.762 μm [30 μin] Square Signal (Data) Tin over Nickel 1 Phosphor Bronze Pin Tin 2.54 μm [100 μin] Through Hole 2.6 mm [.102 in] Without

	Polarization	With
	Panel Mount Retention	Without
	Mating Retention	With
	PCB Mount Alignment	Without
Housing Features	Centerline	2.54 mm [.1 in]
	Housing Color	Blue
	Housing Style	4-Sided
	Housing Entry Style	Тор
	Housing Material	РВТ
Dimensions	Height	9.19 mm [.36 in]
	Length	20.32 mm [.8 in]
	Shrouded End Dimension	3.76 mm [.148 in]
Usage Conditions	Temperature Rating	High
	Operating Temperature Range (°C)	-65 – 105
Operation/Application	For Use With	AMP-Latch Receptacle
Industry Standards	UL Flammability Rating	UL 94V-0
Packaging Features	Packaging Method	Tube
	Packaging Quantity	26
Product Compliance	Statement of Compliance	
	PDF	
	VIEW ALL PRODUCT COMPLIANCE	
Products - 14 Results		View All Compare 0/10 🗢
Delaise Tre		
Relation Type 🔹		

RELATIONSHIP **Mating Products** Used to identify Mating Parts



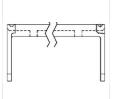
PRODUCT - MATING PRODUCTS

Connectors - Ribbon Cable Connectors AMP-LATCH - NOVO

609-1000MLF FEM SCKT, LEAD FREE - 1658526-3

TE INTERNAL NUMBER: 1658526-3

✓ Active



PRODUCT - MATING PRODUCTS

Connectors - Ribbon Connector Accessories AMP-LATCH | AMP-LATCH - NOVO 609-1031HD=FSKT IDC S 10 SR - 3-1437020-7 TE INTERNAL NUMBER: 3-1437020-7 ALIAS ID: 609-1031HD

✓ Active

Always EU RoHS/ELV Compliant

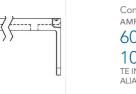
Number of Positions 10

Connector Style Receptacle

Always EU RoHS/ELV Compliant

Accessory Type Strain Relief

Number of Positions 10



RELATIONSHIP **Mating Products** Used to identify Mating Parts See All Mating Products PRODUCT - MATING PRODUCTS Connectors - Ribbon Cable Connectors Always EU RoHS/ELV Compliant I AMP-LATCH - NOVO 636-1030LF=FEM SKT Number of Positions 10 **BLADE POL 1** Connector Style Receptacle - 1-1658528-1 TE INTERNAL NUMBER: 1-1658528-1 ✓ Active PRODUCT - MATING PRODUCTS Connectors - Ribbon Connector Accessories Always EU RoHS/ELV Compliant AMP-LATCH | AMP-LATCH - NOVO 622-1031=FSKT IDC S 10 Accessory Type Strain Relief SR - 4-1437023-7 Number of Positions 10 TE INTERNAL NUMBER: 4-1437023-7 ALIAS ID: 622-1031 ✓ Active

RELATIONSHIP **Mating Products** See All Mating Products Used to identify Mating Parts PRODUCT - MATING PRODUCTS Connectors - Ribbon Cable Connectors Always EU RoHS/ELV Compliant AMP-LATCH | AMP-LATCH - NOVO 10 NOVO MIL 15DP, Centerline 2.54 mm LEAD FREE - 1658620-1 PCB Mount Retention Without TE INTERNAL NUMBER: 1658620-1 PCB Mounting Orientation ✓ Active Vertical Termination Method to PC Board Through Hole - Solder Termination Method to Wire/Cable Insulation -----. . . -----

PRODUCT - MATING PRODUCTS



Connectors - Ribbon Connector Accessories AMP-LATCH | AMP-LATCH - NOVO

010 STRAIN RELIEF A-L

RCPT - 499252-5 TE INTERNAL NUMBER: 499252-5 ALIAS ID: 2-42935-7201

✓ Active

Always EU RoHS/ELV Compliant

Accessory Type Strain Relief

 \checkmark