

www.vishay.com

Vishay Dale Thin Film

# QPL MIL-PRF-55342 Qualified Thin Film Resistor, Surface Mount Chip



Thin Film MIL-PRF-55342 established reliability "T" level chip resistors feature a thin film resistor element and with all sputtered wraparound terminations that provide excellent adhesion and dimensional uniformanity. They are ideal in applications requiring stringent performance requirements. Established reliability is assured through 100 % screening and extensive environmental testing for every lot that includes complete 100 % group A, power conditioning and group B lot testing performed for T-level product assurance.

### **FEATURES**

- T-level (space) qualified
- Passes outgassing requirements of ASTM-E595
- TCR to ± 25 ppm/°C
- Tolerances to ± 0.1 %
- 100 % power conditioning

#### **TYPICAL PERFORMANCE**

	ABSOLUTE
TCR	25
TOL.	0.1

STANDARD ELECTRICAL SPECIFICATIONS				
TEST	SPECIFICATIONS	CONDITIONS		
Material	Tamelox resistor film (passivated nichrome)	-		
Resistance Range	10 $\Omega$ to 6.19 M $\Omega$ (size dependant)	-		
TCR: Absolute	25 ppm/°C (E), 50 ppm/°C (H)	-55 °C to +125 °C		
Tolerance: Absolute	± 0.1 %	+25 °C		
Stability: Absolute	ΔR ± 0.02 %	2000 h at +70 °C		
Voltage Coefficient	< 0.1 ppm/V	-		
Working Voltage	40 V to 125 V	-		
Operating Temperature Range	-55 °C to +150 °C	-		
Storage Temperature Range	-55 °C to +150 °C	-		
Noise	< - 25 dB	-		
Thermal EMF	< 0.1 μV/°C	-		
Shelf Life Stability: Absolute	ΔR ± 0.01 %	1 year at +25 °C		

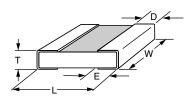
COMPONENT RATINGS						
	E SIZE MAX. WORKING VOLTAGE (V) POWER RATING (mW)	DOWER	RESISTANCE RANGE (Ω) BY CHARACTERISTICS TOLERANCE			
CASE SIZE		RATING	H, K, L, M (0.1 %, 0.25 %, 0.5 %)	H, K, L, M (1 %, 2 %, 5 %)	E (0.1 %, 0.25 %, 0.5 %)	E (1 %, 2 %, 5 %)
M55342X01	40	50	20 to 150K	22 to 150K	49.9 to 150K	51 to 150K
M55342X02	40	125	20 to 301K	20 to 300K	49.9 to 301K	51 to 300K
M55342X03	75	200	10 to 649K	10 to 649K	49.9 to 649K	51 to 680K
M55342X04	125	150	10 to 1.69M	10 to 1.69M	49.9 to 1.69M	51 to 1.80M
M55342X05	175	225	10 to 3.16M	10 to 3.30M	49.9 to 3.16M	51.0 to 3.30M
M55342X06	50	150	10 to 475K	10 to 470K	49.9 to 475K	51 to 470K
D55342X07	100	250	10 to 1.50M	10 to 1.50M	49.9 to 1.50M	51 to 1.50M
M55342X08	150	800	10 to 4.02M	10 to 3.90M	49.9 to 4.02M	51.0 to 3.90M
M55342X09	200	1000	10 to 6.19M	10 to 6.20M	49.9 to 6.19M	51.0 to 6.20M
M55342X10	75	500	49.9 to 1.00M	51 to 1.00M	49.9 to 1.00M	51 to 1.00M
M55342X11	30	50	20 to 100K	22 to 100K	49.9 to 100K	51 to 100K
M55342X12	50	100	10 to 258K	10 to 261K	49.9 to 258K	49.9 to 261K

Revision: 09-Sep-14 **1** Document Number: 60060 For technical questions, contact: <a href="mailto:thinfilm@vishay.com">thinfilm@vishay.com</a>



Vishay Dale Thin Film

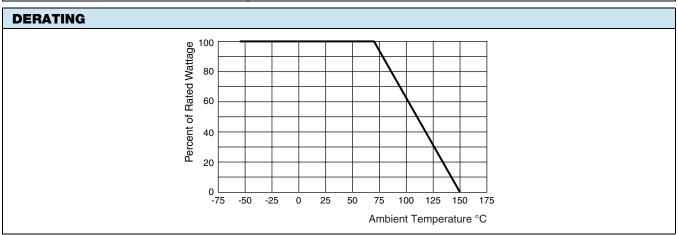
## **DIMENSIONS** in inches



CASE SIZE	TERM.	L	W	Т	D	E
M55342X01	В	0.055 ± 0.006	$0.025 \pm 0.005$	0.010 / 0.033	0.010	0.015
M55342X02	В	$0.055 \pm 0.006$	$0.050 \pm 0.005$	0.012 / 0.033	0.010	0.015
M55342X03	В	0.105 ± 0.007	$0.050 \pm 0.005$	0.015 / 0.033	0.015	0.015
M55342X04	В	0.155 ± 0.007	$0.050 \pm 0.005$	0.015 / 0.033	0.015	0.015
M55342X05	В	0.230 ± 0.007	$0.075 \pm 0.005$	0.015 / 0.033	0.020	0.020
M55342X06	В	$0.080 \pm 0.006$	$0.050 \pm 0.005$	0.015 / 0.033	0.016 ± 0.008	0.015
D55342X07	В	0.126 ± 0.008	$0.063 \pm 0.005$	0.015 / 0.033	0.020 + 0.005 / - 0.010	
M55342X08	В	0.209 ± 0.009	$0.098 \pm 0.005$	0.015 / 0.033	0.020	0.020
M55342X09	В	0.259 + 0.009 / - 0.015	$0.124 \pm 0.005$	0.015 / 0.033	0.020	0.020
M55342X10	В	0.105 ± 0.007	0.100 ± 0.005	0.015 / 0.033	0.015	0.015
M55342X11	В	0.042 ± 0.008	$0.022 \pm 0.005$	0.010 / 0.033	0.010	0.010
M55342X12	В	0.064 ± 0.006	0.032 ± 0.005	0.010 / 0.033	0.012	0.015

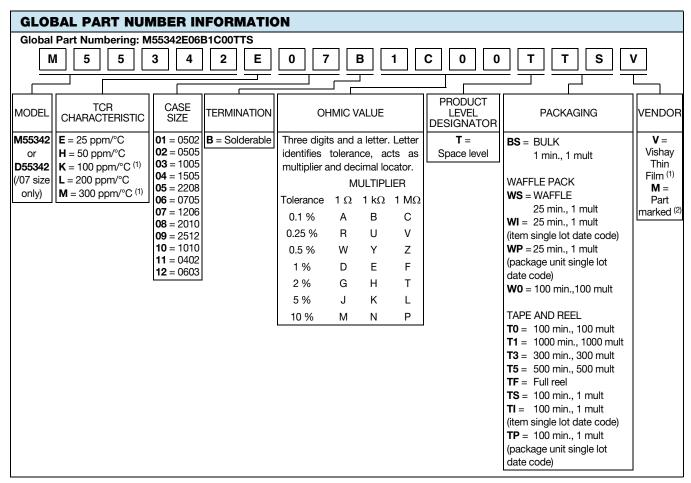
ENVIRONMENTAL TESTS				
ENVIRONMENTAL TEST	MIL-PRF-55342 LIMITS (ΔR ±)	VISHAY PERFORMANCE (ΔR ±)		
Thermal Shock	0.10 %	0.02 %		
Low Temperature Operation	0.10 %	0.03 %		
Short Time Overload	0.10 %	0.05 %		
High Temperature Exposure	0.10 %	0.01 %		
Resistance to Bonding	0.20 %	0.01 %		
Moisture Resistance	0.20 %	0.04 %		
TCR	± 25 ppm/°C	< 15 ppm/°C		
Life (2000 h at + 70 °C)	0.05 %	0.02 %		
Life (10 000 h at + 70 °C)	2.00 %	0.04 %		

MECHANICAL SPECIFICATIONS		
Resistive Element	Tamelox	
Substrate Material	Alumina	
Chip Terminations	Solder over nickel	
Fused Solder	Plated solder SN 90/10	



# E/H (T-Level) (Military M/D55342)

Vishay Dale Thin Film



#### Notes

<sup>(1)</sup> For K, L and M TCR ≥ 1 % tolerance add a V at end of part number to specify Vishay Thin Film vs. Dale Thick Film. E.g.: M55342K06B1F00TWSV

<sup>(2)</sup> Option 1 marking only case size 02 not available. Part marking available on the following: 0705, 1005, 1206, 1505, 2010. 2208, 2512.



## **Legal Disclaimer Notice**

Vishay

## **Disclaimer**

ALL PRODUCT, PRODUCT SPECIFICATIONS AND DATA ARE SUBJECT TO CHANGE WITHOUT NOTICE TO IMPROVE RELIABILITY, FUNCTION OR DESIGN OR OTHERWISE.

Vishay Intertechnology, Inc., its affiliates, agents, and employees, and all persons acting on its or their behalf (collectively, "Vishay"), disclaim any and all liability for any errors, inaccuracies or incompleteness contained in any datasheet or in any other disclosure relating to any product.

Vishay makes no warranty, representation or guarantee regarding the suitability of the products for any particular purpose or the continuing production of any product. To the maximum extent permitted by applicable law, Vishay disclaims (i) any and all liability arising out of the application or use of any product, (ii) any and all liability, including without limitation special, consequential or incidental damages, and (iii) any and all implied warranties, including warranties of fitness for particular purpose, non-infringement and merchantability.

Statements regarding the suitability of products for certain types of applications are based on Vishay's knowledge of typical requirements that are often placed on Vishay products in generic applications. Such statements are not binding statements about the suitability of products for a particular application. It is the customer's responsibility to validate that a particular product with the properties described in the product specification is suitable for use in a particular application. Parameters provided in datasheets and/or specifications may vary in different applications and performance may vary over time. All operating parameters, including typical parameters, must be validated for each customer application by the customer's technical experts. Product specifications do not expand or otherwise modify Vishay's terms and conditions of purchase, including but not limited to the warranty expressed therein.

Except as expressly indicated in writing, Vishay products are not designed for use in medical, life-saving, or life-sustaining applications or for any other application in which the failure of the Vishay product could result in personal injury or death. Customers using or selling Vishay products not expressly indicated for use in such applications do so at their own risk. Please contact authorized Vishay personnel to obtain written terms and conditions regarding products designed for such applications.

No license, express or implied, by estoppel or otherwise, to any intellectual property rights is granted by this document or by any conduct of Vishay. Product names and markings noted herein may be trademarks of their respective owners.

# **Material Category Policy**

Vishay Intertechnology, Inc. hereby certifies that all its products that are identified as RoHS-Compliant fulfill the definitions and restrictions defined under Directive 2011/65/EU of The European Parliament and of the Council of June 8, 2011 on the restriction of the use of certain hazardous substances in electrical and electronic equipment (EEE) - recast, unless otherwise specified as non-compliant.

Please note that some Vishay documentation may still make reference to RoHS Directive 2002/95/EC. We confirm that all the products identified as being compliant to Directive 2002/95/EC conform to Directive 2011/65/EU.

Vishay Intertechnology, Inc. hereby certifies that all its products that are identified as Halogen-Free follow Halogen-Free requirements as per JEDEC JS709A standards. Please note that some Vishay documentation may still make reference to the IEC 61249-2-21 definition. We confirm that all the products identified as being compliant to IEC 61249-2-21 conform to JEDEC JS709A standards.

Revision: 02-Oct-12 Document Number: 91000