Vishay Dale

Thick Film Chip Resistors, Industrial / High Reliability



www.vishay.com

MATERIAL SPECIFICATIONS					
Resistive element	Ruthenium oxide				
Encapsulation	Ероху				
Substrate	96 % alumina				
Termination	Solder-coated nickel barrier				
Solder finish	Pure tin or tin/lead solder alloy				

FEATURES

- Same materials and construction as MIL-PRF-55342 chip resistors
- Undergoes group A testing to MIL-PRF-55342 (precap visual inspection, thermal shock, DC resistance, 100 % visual inspection) prior to shipping



- Construction is sulfur impervious against a high sulfur environment (ASTM B 809-95 test method)
 HoHS* Available
 HoHS* Available
 FREE
- method)
 FREE
 Termination: Tin/lead wraparound termination over nickel barrier. Also available with lead (Pb)-free wraparound terminations
- Capability to develop specific reliability programs designed to customer requirements
- Size, value, packaging and materials can be customized for special customer requirements
- Operating temperature range: -55 °C to +155 °C
- For zero ohm jumpers, see Vishay Dale's RCWP Jumper datasheet (<u>www.vjshay.com/doc?31017</u>)
- Material categorization: for definitions of compliance please see <u>www.vishay.com/doc?99912</u>

Note

* This datasheet provides information about parts that are RoHS-compliant and / or parts that are non-RoHS-compliant. For example, parts with lead (Pb) terminations are not RoHS-compliant. Please see the information / tables in this datasheet for details.

STANDARD ELECTRICAL SPECIFICATIONS							
GLOBAL MODEL	HISTORICAL MODEL	CASE SIZE	POWER RATING ⁽¹⁾ P _{70 °C} W	MAXIMUM WORKING VOLTAGE ⁽²⁾ V	RESISTANCE RANGE Ω	TOLERANCE ± %	TEMPERATURE COEFFICIENT ± ppm/°C
RCWP0201	RCWP-0201	0004	0.05	30	10 to 46	5, 10	300
RGWP0201	RGWP-0201	0201			47 to 1M	1, 2, 5, 10	100, 200, 300
		0502	0.05	40	1 to 9.1	2, 5, 10	200, 300
RCWP0502	RCWP-0502				10 to 22M	1, 2, 5, 10	100, 200, 300
					10 to 10M	0.5	100, 200, 300
					1 to 9.1	2, 5, 10	200, 300
RCWP0302	RCWP-0302	0302	0.04	15	10 to 22M	1, 2, 5, 10	100, 200, 300
					10 to 10M	0.5	100, 200, 300
					1 to 9.1	2, 5, 10	200, 300
RCWP0402	RCWP-0402	0402	0.05	30	10 to 22M	1, 2, 5, 10	100, 200, 300
					10 to 10M	0.5	100, 200, 300
			0.10	50	1 to 5.1	2, 5, 10	200, 300
RCWP0603	RCWP-0603	0603			5.6 to 22M	1, 2, 5, 10	100, 200, 300
					5.62 to 10M	0.5	100, 200, 300
		0504	0.08	40	1 to 9.1	2, 5, 10	200, 300
RCWP0540	RCWP-540				10 to 22M	1, 2, 5, 10	100, 200, 300
					10 to 10M	0.5	100, 200, 300
		0505	0.125	50	1 to 9.1	2, 5, 10	200, 300
RCWP0550 RCWP-550	RCWP-550				10 to 22M	1, 2, 5, 10	100, 200, 300
					10 to 10M	0.5	100, 200, 300
RCWP0575 RCWP-575				1 to 5.1	2, 5, 10	200, 300	
	RCWP-575	0705 ⁽³⁾	0.15	70	5.6 to 22M	1, 2, 5, 10	100, 200, 300
					5.62 to 10M	0.5	100, 200, 300
RCWP5100 RCWP-5100		1005	0.20	100	1 to 5.1	2, 5, 10	200, 300
	RCWP-5100				5.6 to 22M	1, 2, 5, 10	100, 200, 300
					5.62 to 10M	0.5	100, 200, 300
		1206	0.25	100	1 to 5.1	2, 5, 10	200, 300
RCWP1206	RCWP-1206				5.6 to 22M	1, 2, 5, 10	100, 200, 300
					5.62 to 10M	0.5	100, 200, 300

Revision: 17-Mar-16

Document Number: 31011

THIS DOCUMENT IS SUBJECT TO CHANGE WITHOUT NOTICE. THE PRODUCTS DESCRIBED HEREIN AND THIS DOCUMENT ARE SUBJECT TO SPECIFIC DISCLAIMERS, SET FORTH AT www.vishay.com/doc?91000



Vishay Dale

RCWP

STANDARD ELECTRICAL SPECIFICATIONS							
GLOBAL MODEL	HISTORICAL MODEL	CASE SIZE	POWER RATING ⁽¹⁾ P _{70 °C} W	MAXIMUM WORKING VOLTAGE ⁽²⁾ V	RESISTANCE RANGE Ω	TOLERANCE ± %	TEMPERATURE COEFFICIENT ± ppm/°C
RCWP5150 RCW			0.35	125	1 to 5.1	2, 5, 10	200, 300
	RCWP-5150	150 1505 0.35 125			5.6 to 22M	1, 2, 5, 10	100, 200, 300
				5.62 to 10M	0.5	100, 200, 300	
RCWP1100 RCWP-110					1 to 5.1	2, 5, 10	200, 300
	RCWP-1100	1010	0.50	100	5.6 to 22M	1, 2, 5, 10	100, 200, 300
					5.62 to 10M	0.5	100, 200, 300
RCWP1210 RCWF			0.50	200	1 to 5.1	2, 5, 10	200, 300
	RCWP-1210	1210			5.6 to 22M	1, 2, 5, 10	100, 200, 300
					5.62 to 10M	0.5	100, 200, 300
RCWP7225 RCWP-7		/P-7225 2208	0.60	200	1 to 5.1	2, 5, 10	200, 300
	RCWP-7225				5.6 to 22M	1, 2, 5, 10	100, 200, 300
					5.62 to 10M	0.5	100, 200, 300
RCWP2010 RCWF		RCWP-2010 2010	0.80	200	1 to 5.1	2, 5, 10	200, 300
	RCWP-2010				5.6 to 22M	1, 2, 5, 10	100, 200, 300
					5.62 to 10M	0.5	100, 200, 300
RCWP2512	RCWP-2512	2512	1.0	200	1 to 5.1	2, 5, 10	200, 300
					5.6 to 22M	1, 2, 5, 10	100, 200, 300
					5.62 to 10M	0.5	100, 200, 300

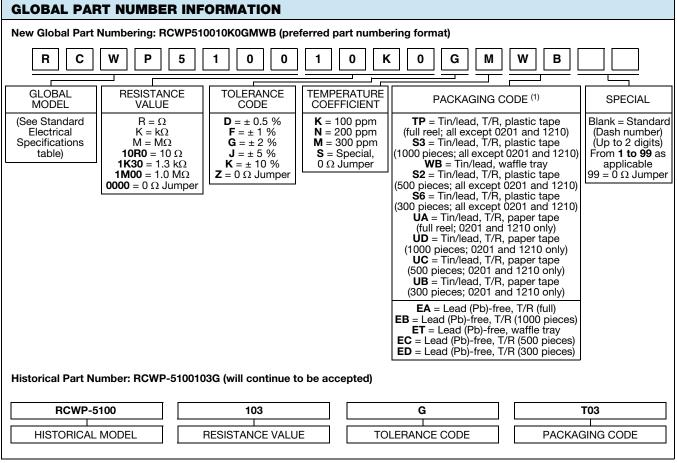
Notes

Consult factory for extended resistance range.

(1)Power rating depends on the maximum temperature at the solder point, the component placement density and the substrate material.

(2)Continuous working voltage shall be $\sqrt{P \times R}$ or maximum working voltage, whichever is less. (3)

MIL case size 0705 and EIA case size 0805 are dimensionally the same.



Notes

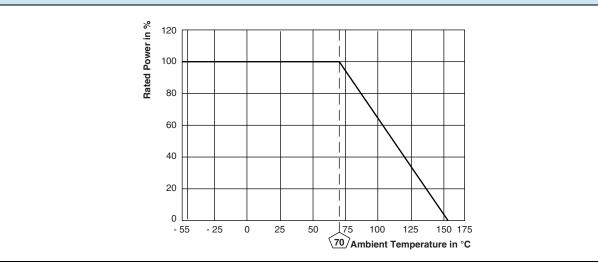
For additional information on packaging, refer to the Surface Mount Resistor Packaging document (<u>www.vishay.com/doc?31543</u>). Tape and reel packaging with plastic tape standard for all case sizes except 0201 and 1210. For the 0201 and 1210 case sizes, the product (1) is only offered in tape and reel packaging with paper tape.



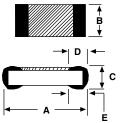
RCWP

Vishay Dale

DERATING CURVE



DIMENSIONS in inches (millimeters)



			-		
GLOBAL MODEL	A (LENGTH)	B (WIDTH)	C (HEIGHT)	D (TOP TERM)	E (BOTTOM TERM)
RCWP0201	$\begin{array}{c} 0.024 \pm 0.002 \\ (0.61 \pm 0.05) \end{array}$	$\begin{array}{c} 0.012 \pm 0.002 \\ (0.30 \pm 0.05) \end{array}$	$\begin{array}{c} 0.009 \pm 0.002 \\ (0.23 \pm 0.05) \end{array}$	$\begin{array}{c} 0.006 \pm 0.003 \\ (0.15 \pm 0.08) \end{array}$	0.006 + 0.002 - 0.004 (0.15 + 0.05 - 0.10)
RCWP0302	$\begin{array}{c} 0.034 \pm 0.004 \\ (0.86 \pm 0.10) \end{array}$	$\begin{array}{c} 0.021 \pm 0.003 \\ (0.53 \pm 0.08) \end{array}$	$\begin{array}{c} 0.013 \pm 0.003 \\ (0.33 \pm 0.08) \end{array}$	$\begin{array}{c} 0.007 \pm 0.005 \\ (0.18 \pm 0.13) \end{array}$	$\begin{array}{c} 0.008 \pm 0.005 \\ (0.20 \pm 0.13) \end{array}$
RCWP0402	$\begin{array}{c} 0.039 \pm 0.003 \\ (0.99 \pm 0.08) \end{array}$	0.020 ± 0.003 (0.51 ± 0.08)	$\begin{array}{c} 0.013 \pm 0.003 \\ (0.33 \pm 0.08) \end{array}$	0.010 ± 0.005 (0.25 ± 0.13)	0.010 ± 0.005 (0.25 ± 0.13)
RCWP0502	$\begin{array}{c} 0.055 \pm 0.005 \\ (1.40 \pm 0.13) \end{array}$	0.023 ± 0.003 (0.58 ± 0.08)	$\begin{array}{c} 0.015 \pm 0.003 \\ (0.38 \pm 0.08) \end{array}$	$\begin{array}{c} 0.010 \pm 0.005 \\ (0.25 \pm 0.13) \end{array}$	$\begin{array}{c} 0.015 \pm 0.005 \\ (0.38 \pm 0.13) \end{array}$
RCWP0540	$\begin{array}{c} 0.055 \pm 0.005 \\ (1.40 \pm 0.13) \end{array}$	0.040 ± 0.005 (1.02 ± 0.13)	$\begin{array}{c} 0.020 \pm 0.005 \\ (0.51 \pm 0.13) \end{array}$	$\begin{array}{c} 0.010 \pm 0.005 \\ (0.25 \pm 0.13) \end{array}$	0.010 ± 0.005 (0.25 ± 0.13)
RCWP0550	$\begin{array}{c} 0.055 \pm 0.005 \\ (1.40 \pm 0.13) \end{array}$	0.050 ± 0.005 (1.27 ± 0.13)	$\begin{array}{c} 0.020 \pm 0.005 \\ (0.51 \pm 0.13) \end{array}$	0.010 ± 0.005 (0.25 ± 0.13)	$\begin{array}{c} 0.015 \pm 0.005 \\ (0.38 \pm 0.13) \end{array}$
RCWP0575	$\begin{array}{c} 0.080 \pm 0.005 \\ (2.03 \pm 0.13) \end{array}$	0.050 ± 0.005 (1.27 ± 0.13)	$\begin{array}{c} 0.020 \pm 0.005 \\ (0.51 \pm 0.13) \end{array}$	$\begin{array}{c} 0.016 \pm 0.008 \\ (0.41 \pm 0.20) \end{array}$	$\begin{array}{c} 0.015 \pm 0.005 \\ (0.38 \pm 0.13) \end{array}$
RCWP0603	$\begin{array}{c} 0.063 \pm 0.005 \\ (1.60 \pm 0.13) \end{array}$	0.032 ± 0.005 (0.81 ± 0.13)	$\begin{array}{c} 0.018 \pm 0.005 \\ (0.46 \pm 0.13) \end{array}$	$\begin{array}{c} 0.012 \pm 0.005 \\ (0.30 \pm 0.13) \end{array}$	$\begin{array}{c} 0.015 \pm 0.005 \\ (0.38 \pm 0.13) \end{array}$
RCWP1100	0.105 ± 0.005 (2.67 ± 0.13)	0.100 ± 0.005 (2.54 ± 0.13)	$\begin{array}{c} 0.020 \pm 0.005 \\ (0.51 \pm 0.13) \end{array}$	$\begin{array}{c} 0.015 \pm 0.005 \\ (0.38 \pm 0.13) \end{array}$	$\begin{array}{c} 0.015 \pm 0.005 \\ (0.38 \pm 0.13) \end{array}$
RCWP1206	0.125 ± 0.005 (3.18 ± 0.13)	0.063 ± 0.005 (1.60 ± 0.13)	$\begin{array}{c} 0.020 \pm 0.005 \\ (0.51 \pm 0.13) \end{array}$	$\begin{array}{c} 0.015 \pm 0.005 \\ (0.38 \pm 0.13) \end{array}$	$\begin{array}{c} 0.015 \pm 0.005 \\ (0.38 \pm 0.13) \end{array}$
RCWP1210	0.126 ± 0.008 (3.20 ± 0.20)	0.098 ± 0.008 (2.50 ± 0.20)	0.022 ± 0.002 (0.55 ± 0.05)	0.016 ± 0.008 (0.40 ± 0.20)	0.018 ± 0.008 (0.45 ± 0.20)
RCWP2010	0.197 ± 0.006 (5.00 ± 0.15)	0.098 ± 0.005 (2.49 ± 0.13)	0.020 ± 0.005 (0.51 ± 0.13)	0.020 ± 0.005 (0.51 ± 0.13)	0.020 ± 0.005 (0.51 ± 0.13)
RCWP2512	$\begin{array}{c} 0.250 \pm 0.006 \\ (6.35 \pm 0.15) \end{array}$	0.124 ± 0.005 (3.15 ± 0.13)	$\begin{array}{c} 0.020 \pm 0.005 \\ (0.51 \pm 0.13) \end{array}$	0.020 ± 0.005 (0.51 ± 0.13)	$\begin{array}{c} 0.020 \pm 0.005 \\ (0.51 \pm 0.13) \end{array}$
RCWP5100	0.105 ± 0.005 (2.67 ± 0.13)	0.050 ± 0.005 (1.27 ± 0.13)	0.020 ± 0.005 (0.51 ± 0.13)	0.015 ± 0.005 (0.38 ± 0.13)	0.015 ± 0.005 (0.38 ± 0.13)
RCWP5150	0.155 ± 0.005 (3.94 ± 0.13)	0.050 ± 0.005 (1.27 ± 0.13)	0.020 ± 0.005 (0.51 ± 0.13)	0.015 ± 0.005 (0.38 ± 0.13)	0.015 ± 0.005 (0.38 ± 0.13)
RCWP7225	0.230 ± 0.005 (5.84 ± 0.13)	0.075 ± 0.005 (1.91 ± 0.13)	0.020 ± 0.005 (0.51 ± 0.13)	0.020 ± 0.005 (0.51 ± 0.13)	0.020 ± 0.005 (0.51 ± 0.13)

Revision: 17-Mar-16

Document Number: 31011

For technical questions, contact: <u>ff2aresistors@vishay.com</u> THIS DOCUMENT IS SUBJECT TO CHANGE WITHOUT NOTICE. THE PRODUCTS DESCRIBED HEREIN AND THIS DOCUMENT ARE SUBJECT TO SPECIFIC DISCLAIMERS, SET FORTH AT <u>www.vishay.com/doc?91000</u>



Vishay

Disclaimer

ALL PRODUCT, PRODUCT SPECIFICATIONS AND DATA ARE SUBJECT TO CHANGE WITHOUT NOTICE TO IMPROVE RELIABILITY, FUNCTION OR DESIGN OR OTHERWISE.

Vishay Intertechnology, Inc., its affiliates, agents, and employees, and all persons acting on its or their behalf (collectively, "Vishay"), disclaim any and all liability for any errors, inaccuracies or incompleteness contained in any datasheet or in any other disclosure relating to any product.

Vishay makes no warranty, representation or guarantee regarding the suitability of the products for any particular purpose or the continuing production of any product. To the maximum extent permitted by applicable law, Vishay disclaims (i) any and all liability arising out of the application or use of any product, (ii) any and all liability, including without limitation special, consequential or incidental damages, and (iii) any and all implied warranties, including warranties of fitness for particular purpose, non-infringement and merchantability.

Statements regarding the suitability of products for certain types of applications are based on Vishay's knowledge of typical requirements that are often placed on Vishay products in generic applications. Such statements are not binding statements about the suitability of products for a particular application. It is the customer's responsibility to validate that a particular product with the properties described in the product specification is suitable for use in a particular application. Parameters provided in datasheets and/or specifications may vary in different applications and performance may vary over time. All operating parameters, including typical parameters, must be validated for each customer application by the customer's technical experts. Product specifications do not expand or otherwise modify Vishay's terms and conditions of purchase, including but not limited to the warranty expressed therein.

Except as expressly indicated in writing, Vishay products are not designed for use in medical, life-saving, or life-sustaining applications or for any other application in which the failure of the Vishay product could result in personal injury or death. Customers using or selling Vishay products not expressly indicated for use in such applications do so at their own risk. Please contact authorized Vishay personnel to obtain written terms and conditions regarding products designed for such applications.

No license, express or implied, by estoppel or otherwise, to any intellectual property rights is granted by this document or by any conduct of Vishay. Product names and markings noted herein may be trademarks of their respective owners.

Material Category Policy

Vishay Intertechnology, Inc. hereby certifies that all its products that are identified as RoHS-Compliant fulfill the definitions and restrictions defined under Directive 2011/65/EU of The European Parliament and of the Council of June 8, 2011 on the restriction of the use of certain hazardous substances in electrical and electronic equipment (EEE) - recast, unless otherwise specified as non-compliant.

Please note that some Vishay documentation may still make reference to RoHS Directive 2002/95/EC. We confirm that all the products identified as being compliant to Directive 2002/95/EC conform to Directive 2011/65/EU.

Vishay Intertechnology, Inc. hereby certifies that all its products that are identified as Halogen-Free follow Halogen-Free requirements as per JEDEC JS709A standards. Please note that some Vishay documentation may still make reference to the IEC 61249-2-21 definition. We confirm that all the products identified as being compliant to IEC 61249-2-21 conform to JEDEC JS709A standards.